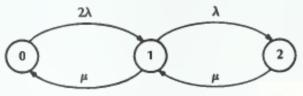
Dual processor system with repair

A, B processors

Rates: λ1, λ2 and μ1, μ2 Identification of states: A, B working A working, B failed B working, A failed A, B failed

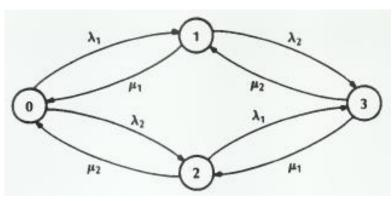
Collapsed model Single repair at a time



A(t)

Availability

 $A(t) = 1 - p_2(t)$ Laplace transform



 $\mathbf{Q} = \begin{bmatrix} -2\lambda & 2\lambda & 0 \\ \mu & -\lambda - \mu & \lambda \\ 0 & \mu & -\mu \end{bmatrix}$

From: D. P. Siewiorek R.S. Swarz, Reliable Computer Systems, Prentice Hall, 1992

$$p(0) = [1, 0, 0]$$

$$= \frac{2\lambda\mu + \mu^2}{2\lambda^2 + 2\lambda\mu + \mu^2} - \frac{4\lambda^2 \exp\left(-(1/2)\left[(3\lambda + 2\mu) + \sqrt{\lambda^2 + 4\lambda\mu}\right]t\right)}{\lambda^2 + 4\lambda\mu + (3\lambda + 2\mu)\sqrt{\lambda^2 + 4\lambda\mu}}$$
$$- \frac{4\lambda^2 \exp\left(-(1/2)\left[(3\lambda + 2\mu) - \sqrt{\lambda^2 + 4\lambda\mu}\right]t\right)}{\lambda^2 + 4\lambda\mu - (3\lambda + 2\mu)\sqrt{\lambda^2 + 4\lambda\mu}}$$

$$A_{ss} = \frac{2\lambda\mu + \mu^2}{2\lambda^2 + 2\lambda\mu + \mu^2}$$

steady-state availability

Reliability modeling

- making state 2 a trapping state

p(0) = [1, 0, 0]



Reliability $R(t) = 1 - p_2(t)$ $R(t) = p_0(t) + p_1(t)$ Laplace transform

$$R(t) = \frac{4\lambda^2 \exp\left(-(1/2)(3\lambda + \mu - \sqrt{\lambda^2 + 6\lambda\mu + \mu^2})t\right)}{(3\lambda + \mu)\sqrt{\lambda^2 + 6\lambda\mu + \mu^2} - \lambda^2 - 6\lambda\mu - \mu^2}$$

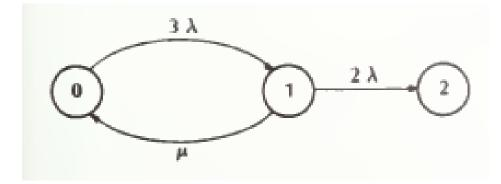
From: D. P. Siewiorek R.S. Swarz, Reliable
Computer Systems, Prentice Hall, 1992
$$-\frac{4\lambda^2 \exp\left(-(1/2)(3\lambda + \mu + \sqrt{\lambda^2 + 6\lambda\mu + \mu^2})t\right)}{(3\lambda + \mu)\sqrt{\lambda^2 + 6\lambda\mu + \mu^2} + \lambda^2 + 6\lambda\mu + \mu^2}$$

TMR system with repair

Rates: λ and μ

Identification of states:

- 3 processors working, 0 failed
- 2 processors working, 1 failed
- 1 processor working, 2 failed



Transition rate matrix:

$$Q = \begin{bmatrix} -3\lambda & 3\lambda & 0\\ \mu & -2\lambda - \mu & 2\lambda\\ 0 & 0 & 0 \end{bmatrix} \qquad P(0) = \begin{bmatrix} 1, 0, 0 \end{bmatrix}$$

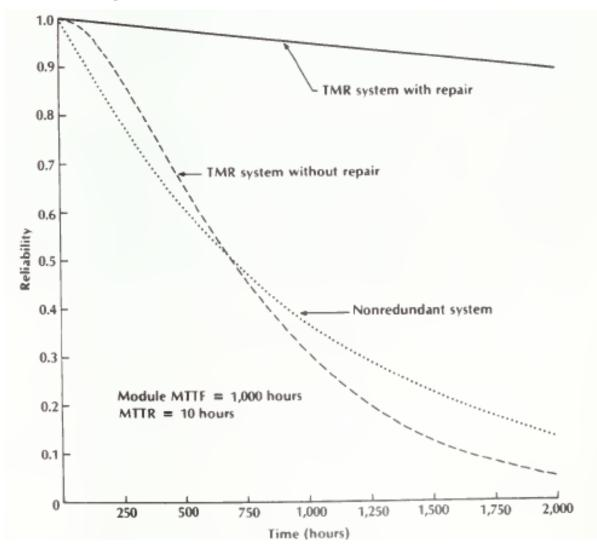
le.

Reliability R(t) = 1 - p2(t)

Laplace transform

$$R(t) = \frac{5\lambda + \mu + \sqrt{\lambda^2 + 10\lambda\mu + \mu^2}}{2\sqrt{\lambda^2 + 10\lambda\mu + \mu^2}} \exp(-(1/2)(5\lambda + \mu - \sqrt{\lambda^2 + 10\lambda\mu + \mu^2})t)$$
$$- \frac{5\lambda + \mu - \sqrt{\lambda^2 + 10\lambda\mu + \mu^2}}{2\sqrt{\lambda^2 + 10\lambda\mu + \mu^2}} \exp(-(1/2)(5\lambda + \mu + \sqrt{\lambda^2 + 10\lambda\mu + \mu^2})t)$$

Comparison with nonredundant system and TMR without repair



From: D. P. Siewiorek R.S. Swarz, Reliable Computer Systems, Prentice Hall, 1992

$$\mathsf{MTTF} = \int_{t=0}^{\infty} \mathsf{R}(\mathsf{t}) \, \mathsf{d}\mathsf{t}$$

period the system is in a state that correspond to correct behavior

TMR with repair:

$$\mathsf{MTTF} = \int_{t=0}^{\infty} \mathsf{p}_0(t) + \mathsf{p}_1(t) \, \mathrm{d}t$$

failure rate $\lambda = 0.001$ repair rate $\mu = 0.1$

TMR with repair MTTF = $\frac{5}{6\lambda} + \frac{\mu}{6\lambda^2} = 17,5000$ hours

From: D. P. Siewiorek R.S. Swarz, Reliable Computer Systems, Prentice Hall, 1992

MTTF is equal to the MTTF of a TMR system without repair plus an additional term due to the repair activity.

Nonredundant MTTF =
$$\frac{1}{\lambda}$$
 = 1000 hours
TMR without repair MTTF = $\frac{5}{6\lambda}$ = 833 hours

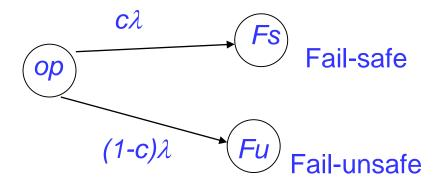
on-line repair allows the system MTTF to increase by a factor of 17

Safety

Safety - avoidance of catastrophic consequences -As a function of time, S(t), is the probability that the system either behaves correctly or will discontinue its functions in a manner that causes no harm (operational or Fail-safe)

Coverage – The coverage is the measure **c** of the system ability to reach a fail-safe state after a fault.

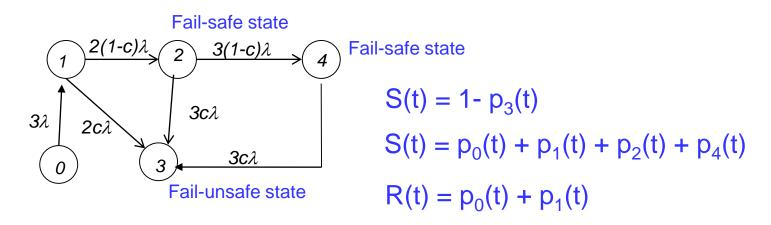
Modeling coverage and safety in a Markov chain means that every unfailed state has two transitions to two different states, one of which is fail-safe, the other is fail-unsafe.



TMR

the system can be in a safe state although the failures of two components, if the output of the three components disagree

c = probability of coincident failures of two components



- 0 three correct components
- 1 one faulty component
- 2 two faulty components (no coincident failures)
- 3 two faulty component coincident failures
- 4 three faulty components (no coincident failures)

Observations

Quantitative dependability evaluation:

- guiding design decisions
- assessing systems as built
- mandatory for safety critical systems

Model construction techniques

-> scalability challenge

composition approaches

build complex models in a modular way through a composition of its submodels

decomposition/aggregation approaches

(hierarchical decomposition approach)

The overall model is decoupled in simpler and more tractable submodels, and the measures obtained from the solution of the submodels are then aggregated to compute those concerning the overall model.